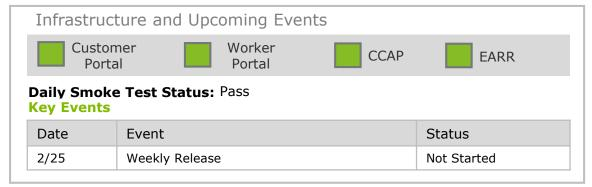
Production Daily Health Report Tuesday February 21st, 2017 (10:00 AM EDT)



— Notices	QC-
-----------	-----

Notice	Status	Transferred	QC Passed	QC Pending	Held
DHS1605 -Benefit Decision Notice	Passed	Pending	0	1265	0
DHS3503-Additional Documentation Required	Passed	Pending	0	298	0

Executed	Failed	Passed	Held / Not Scheduled*	
186	1	185	133	
Batch Name	Status	Impact		
Benefit Issuance	N/A			
Mass Update	N/A			
Self Service Portal	Passed			
Reports	Passed			
Support Functions	Passed			
Notices	Passed			
EDM	Passed			

- Interfaces —			
Critical Trading Partner	Transfer Status	QC Status	Impact
MMIS	Passed	Passed	
FIS (EBT)	Passed	Passed	
Child Support	Passed	Passed	
SSA	Partial - Passed	Passed	SVES Merge Batch failed and was manually completed. Logged JIRA RIB- 4550 to track
Bank of America	N/A	N/A	
Santander	N/A	N/A	
Welligent	N/A	N/A	
Carriers & NFP	Passed	Passed	
DCYF	Passed	Passed	

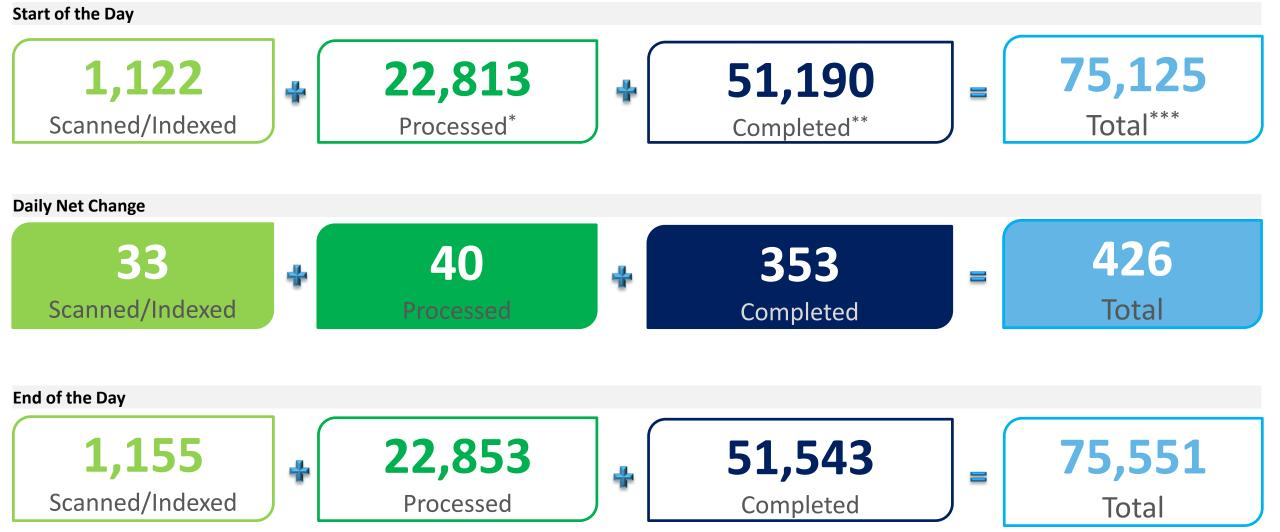
*This includes jobs that are monthly that have not hit their execution date as well as jobs that have known issues.

RIBridges Top Issues Impacting Cases Tuesday February 21st, 2017 (10:00 AM EDT)

	Current Week		Previous Week	
	0	P1 Incidents	0	
	0	P2 incidents	0	
	942	P3 incidents	960	
P1 and P2 Issue Summary	61	P4 incidents	59	
# Priority	Issue		Root cause	Resolution

System Application Statistics

Below provides the applications that have been submitted into the system from September 12^{th} to February 20^{th}

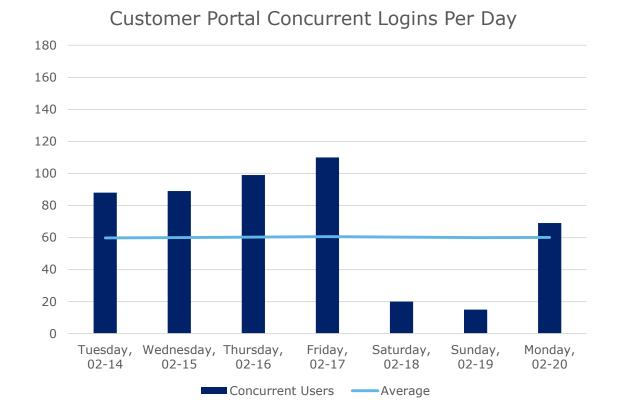


* Processed applications have gone through the application registration process, but eligibility has not been run.

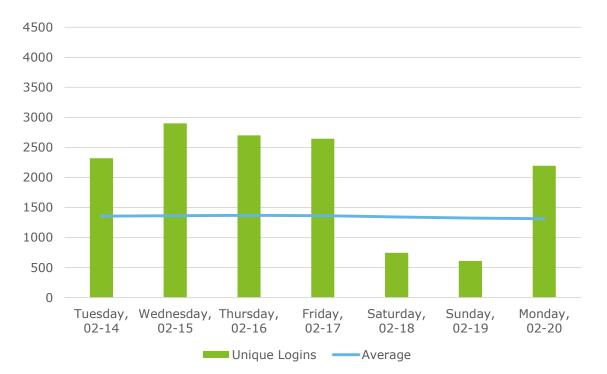
** Completed applications have been processed and have had eligibility run.

*** Total is the total number of applications present in the system

RIBridges Technical Metrics – Customer Portal Tuesday February 21st, 2017 (10:00 AM EDT)

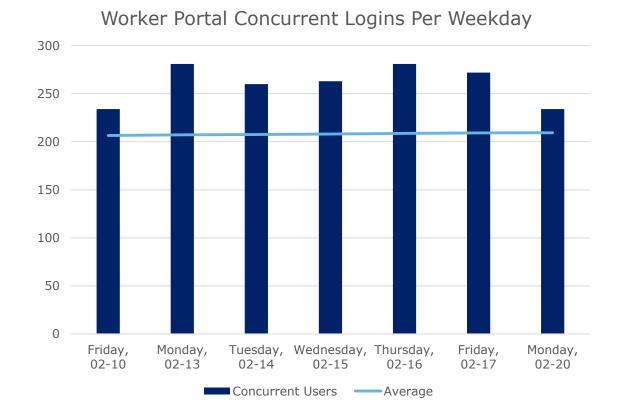


Customer Portal Unique Logins Per Day

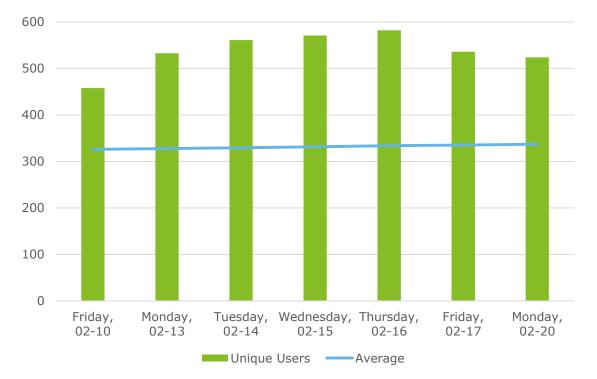


*Concurrent is over five minutes

RIBridges Technical Metrics – Worker Portal Tuesday February 21st, 2017 (10:00 AM EDT)



Worker Portal Unique Logins Per Weekday



* Concurrent is over five minutes

** Exact number of concurrent logins with no exclusions

* Excludes Deloitte and contractor logins prior to 11/30. ** Deloitte and contractor logins included 11/30 and on

RIBridges Technical Metrics – P2 Incident Report Tuesday February 21st, 2017 (10:00 AM EDT)

P2 Cumulative Incidents Open by Day 5 — 4.5 4 3.5 3 2.5 2 2 2 2 2 2 1.5 1 1 1 1 1 1 0.5 0 0 0 0 0 0 0 0 0 29-Jan-17 10-Feb-17 12-Feb-17 14-Feb-17 16-Feb-17 20-Feb-17 31-Jan-17 2-Feb-17 4-Feb-17 6-Feb-17 8-Feb-17 18-Feb-17 -P2s Open

RIBridges Technical Metrics – Agency Priority 3 Incidents (P3 Blockers) Tuesday February 21st, 2017 (10:00 AM EDT)

Total Priority 3 Blocker* Incidents Open by Day

